

PRODUCT SPECIFICATION

Professional LED

Poster Screen Control System

HD-B6L

Version: V1.0



Updates:

Release version	Release time	Update Notes
V1.0	May 30, 2024	First release



1. Product Overview

HD-B6L (B6L for short) is a multimedia control card for LED poster screens. It comes with HDMI input and output as standard, and supports HDMI splicing display. It also supports playing videos, pictures, Gif animations, text, WPS documents, tables, clocks, timing and other program contents.

B6L comes with Wi-Fi as standard, and supports wireless control via the mobile phone APP "LedArt". It supports remote cluster management and power control via the Internet; it supports USB interface to update/play programs. It supports synchronous playback of HDMI signals. It supports external connection of various environmental monitoring sensors to realize real-time viewing of environmental monitoring data. It is widely used in display fields such as mobile poster screens, mirror screens, and splicing screens.

2. Product Features

Input:

- 1. Support 1 Gigabit input network port for debugging parameters, sending programs and accessing the Internet;
- 2. Support 1 HDMI input interface, support automatic zooming of synchronous images, and support synchronous and asynchronous picture-in-picture functions;
- 3. Support 1 USB communication interface for updating programs and expanding capacity;
- 4. Support 2 dedicated sensor interfaces for external environmental monitoring sensors or GPS, etc.

Output:

- 1. Standard 2 Gigabit output network ports, Cascade with receiving card to realize display screen loading.
- 2. The maximum control range of Single B6L is 130W pixels, supports a maximum width of 16384 pixels or a maximum high of 4096 pixels, and the cascade splicing can reach 260W pixels(for Multiple B6L);
- 3. 1 TRS 3.5mm and 1 4PIN standard two-channel audio output;
- 4. 1 HDMI signal output for cascade splicing, supporting up to 10 levels.

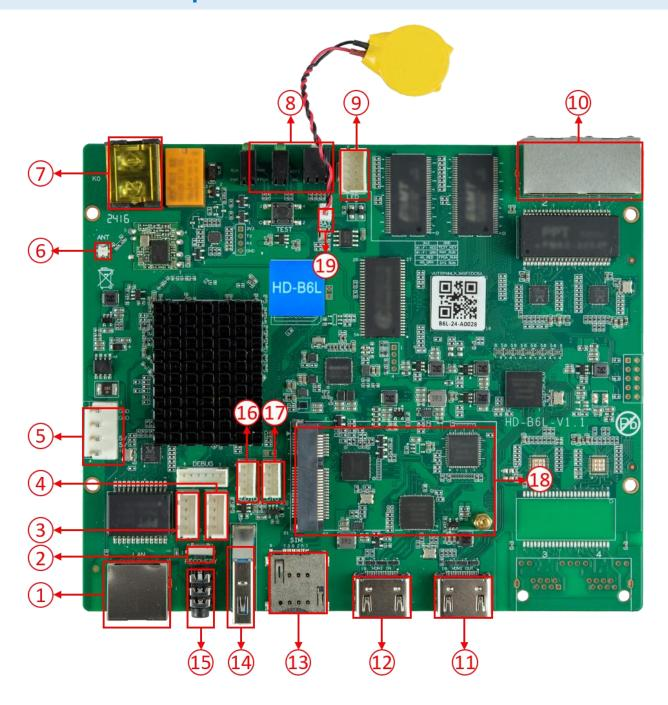
Function:

- 1. Standard 2.4GHz Wi-Fi, supports mobile phone APP wireless control (supports Wi-Fi AP, Wi-Fi STA mode);
- 2. Onboard 1 relay for remote power control;
- 3. Support multi-channel video window playback (support up to 2 channels of 4K or 6 channels of 1080P or 10 channels of 720P or 20 channels of 360P):



- 4. Support 4G access to XiaoHui Cloud Platform to achieve Internet remote cluster management (optional);
- 5. The cascade state supports the basic parameters, connection relationship and brightness parameters of the secondary screen synchronization receiving card of the main screen;
- 6. Support synchronous playback, asynchronous playback and synchronous and asynchronous mixed playback.

3. Interface Description





Number	Name	Description		
4	Eth and the set	Gigabit input network port communication, and is used for Configuration,		
1 E	Ethernet port	sending programs and accessing the Internet.		
2	Reset button	Reset pinhole button, power off and restart device, long press button to restore		
	1103Ct Button	the initial parameters.		
3	Sensor interface	External temperature, humidity, brightness, wind speed, wind direction, noise,		
		PM2.5, PM10, CO ₂ and other sensors.		
4	GPS Interface	Connect a GPS module for positioning and time calibration.		
5	Power seat	5V DC input interface.		
6	Wi-Fi antenna interface	Wi-Fi dedicated interface, connect the Wi-Fi antenna to enhance the wireless		
	interface	signal. Relay on/off, supports maximum load: AC 250V~3A or DC 30V~3A.		
		Connection method is as follows:		
7	Relay	Maximum voltage/current AC 250V-3A T1 T2 T3 N		
8	Indicator lights	PWR: Power indicator light, green light is always on, power input is normal; RUN: System operation light, green light flashes, operating system is running normally; green light is always on or off, system is running abnormally; DISP: Display indicator light, green light flashes, FPGA system is running normally; green light is always on or off, system is running abnormally; Wi-Fi: Wireless indicator light A. In AP mode, green light flashes to indicate normal; red light flashes to indicate abnormality; B. In STA mode, green light is always on to indicate normal; red light flashes to indicate abnormality; yellow light is always on to indicate failure to connect to the server;		

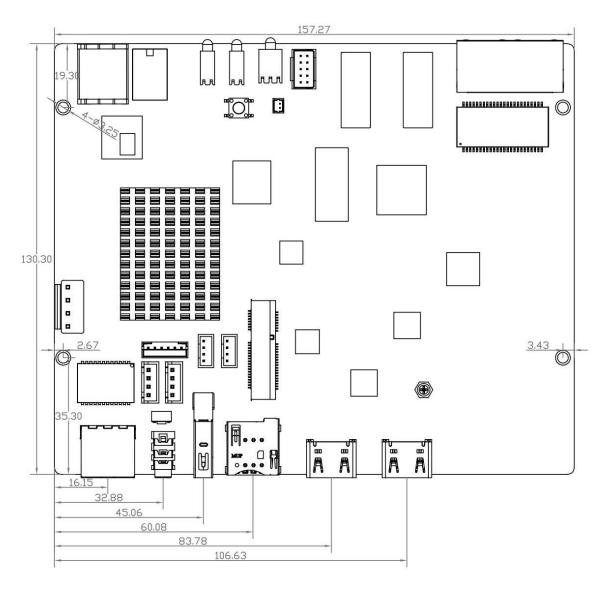


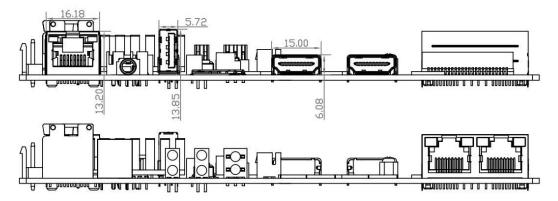
		4G: 4G network indicator light		
		A. Green light always on means: connection to cloud server is successful;		
		B. Yellow light always on means: cannot connect to cloud service;		
		C. Red light always on means: no signal or SIM card is in arrears or cannot		
		dial;		
		D. Red light flashing means: SIM card cannot be detected;		
		E: No light on means: 4G module cannot be detected without LAN port cable		
		connection.		
	Indicator light			
9	external interface	10PIN external extension interface.		
10	Output network	Gigabit output network port, cascaded with receiving card.		
	port	2.gaz. 22.pat naman pan, adadada murradan gara.		
11	HDMI output	HDMI1.4b output interface.		
12	HDMI input	HDMI1.4b synchronous signal input interface, supports adaptive scaling.		
		Micro SIM card slot, insert a SIM card to provide 4G networking, and remote		
13	SIM card slot	control can be achieved through XiaoHui Cloud Platform (optional 4G module		
		required).		
14	USB interface	USB3.0, used for updating programs, insert programs or expanding capacity.		
15	TRS audio output	TRS 3.5mm standard dual-channel audio output port.		
16	4PIN audio output	Reserved 4PIN dual-channel audio output interface.		
17	OTG interface	Used for debugging.		
18	PCIE-4G seat	4G module holder (optional function, installed with 4G antenna by default).		
19	Battery interface	Connect 2PIN RTC battery.		



4. Product Size

Size (mm):





Tolerance: ±0.3, Unit: mm



5. Product Specifications

1.Basic parameters:

Electrical	Input power	DC 5V (4.6V~5.5V)		
parameters	Maximum power consumption	18W		
Otamana	Running memory	2GB		
Storage	Internal storage	16GB		
Storage	Temperature	-40℃ ~80℃		
environment	Humidity	0%RH~80%RH(No condensation)		
Work environment	Temperature	-40°C ~ 70°C		
work environment	Humidity	0%RH ~ 80%RH(No condensation)		
Packaging information	List: 1xB6L; 1xHDMI Cable; 1xWiFi Antenna; 1xCertificate of conformity; Note: 4G antenna is optional with 4G module			
Size	157mm×130mm			
Net weight	0.16kg			



Protection level	Please pay attention to waterproofing, such as preventing water from dripping into the product, and do not get the product wet or rinse it
System software	Android 11.0 operating system software Android terminal application software FPGA software

2. Image decoding specifications:

Category	Decoding	Size	Format	Note
JPEG	JFIF file fommat 1.02	96x32piels to 817x8176 pixels	JPG、JPEG	Does not support non- interlaced scanning, supports SRGB JPEG, supports AdobeRGB JPEG
ВМР	ВМР	Unlimited	ВМР	NA
GIF	GIF	Unlimited	GIF	NA
PNG	PNG	Unlimited	PNG	NA
WEBP	WEBP	Unlimited	WEBP	NA

3. Video decoding specifications

Category	Decoding	Resolution	Maximum frame rate	Maximum bit rate	Format	Note
MPEG-1/2	MPEG-1/2	48×48 pixels to 1920×1088 pixels	30fps	80Mbps	DAT、MPG、 VOB、TS	Support Field Coding




					AVI, MKV,	Not Support
MPEG-4	MPEG-4	48×48 pixels to 1920×1088	30fps	38.4Mbps		MS、MPEG4
		pixels			MP4、MOV、	v1/v2/v3、GMC
		48×48 pixels to			AVI、MKV、	Support Field
H.264/AVC	H.264	4096×2304	2304P@6 0fps	80Mbps	MP4、MOV、	Coding
		pixels			3GP、TS、FLV	MBAFF
MVC	H.264 MVC	48×48 pixels to 4096×2304 pixels	2304P@6 0fps	100Mbps	MKV 、TS	Only Support Stereo High Profile
H.265/HEV	H.265/HEV	64×64 pixels to	2304P@6		MKV 、MP4、	Support Main
C	C	4096×2304 pixels	Ofps	100Mbps	MOV TS	Profile、Tile &
		•				Slice
GOOGLE VP8	VP8	48×48 pixels to 1920×1088 pixels	30fps	38.4Mbps	WEBM MKV	NA
GOOGLE VP9	VP9	64×64 pixels to 4096×2304 pixels	60fps	80Mbps	WEBM 、MKV	NA
H.263	H.263	SQCIF(128×96) QCIF(176×144) CIF(352×288) 4CIF(704×576)	30fps	38.4Mbps	3GP、MOV、 MP4	不支持 H.263+
VC-1	VC-1	48×48 pixels to 1920×1088 pixels	30fps	45Mbps	WMV、ASF、	NA
MOTION JPEG	MJPEG	48×48 pixels to 1920×1088 pixels	60fps	60Mbps	AVI	NA



6. Poster Screen Application

1. **Display independently**: Each display screen is independent and plays independently without interfering with each other.



Spliced display: With HDMI high-definition cable connected to put the contents of multiple display screens into a whole picture.

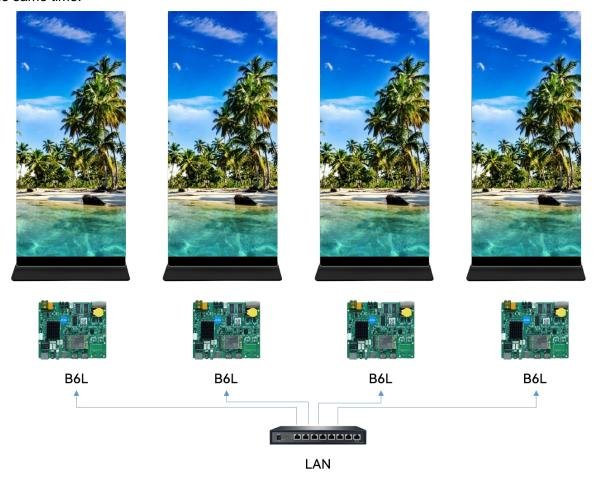




3. Creative display: supports 360° free splicing of multiple displays with different resolutions in any direction.



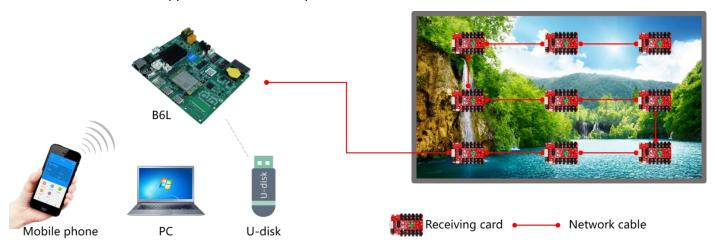
4. **Multi-screen synchronization display**: Multiple independent displays synchronously display the same image at the same time.



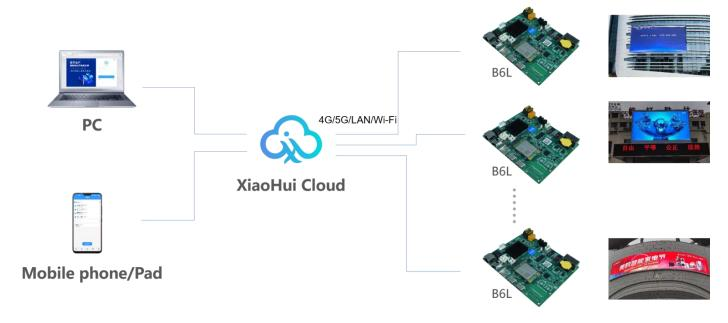


7. Communication Methods

1. Stand-alone control, supports Wi-Fi, network port direct connection, and USB interface for communication.

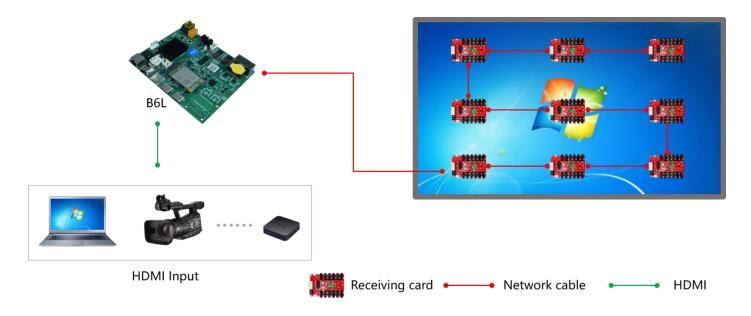


2. Cluster control, support Internet remote control.





3. Synchronous control, synchronous playback via HDMI signal input.




8. System Supporting Software

Name	Туре	Description
HDDlover	5	Local display screen management system, used for configuring,
HDPlayer	PC	program editing, program publishing, etc.
Xiaohui Cloud	Web	Cloud display information release system, log in through the browser,
		realize LED display remote cluster management and information
		release functions
LEDArt	Mobile APP	Supports Android, IOS, and Harmony platforms to realize the control
		of LED display screens and wireless program publishing.



9. Attachment: Product Appearance







Declaration:

All rights reserved © 2024 Shenzhen Huidu Technology Co., Ltd.

Without the authorization of Shenzhen Huidu Technology Co., Ltd, no unit or individual may imitate, copy, modify or translate part or all of the contents of this specification without authorization.

Due to factors such as production batches, production processes, and function upgrades, our company will appropriately adjust and revise relevant pictures, text descriptions, product parameters and other related contents. In the event of the above circumstances, no further notice will be given. The product pictures in the specification are for reference only. Please refer to the actual product.